Installation & Attachments


The following shows a variety of installation situations and examples of the types of hardware required for installing architectural stone.




Left, a fireplace leg using strap anchors and tapcon screws.



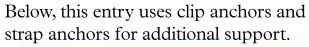
Left and above, securing a circletop surround with soffit using strap anchors and tapcon screws.



Strap anchors can be used in many installation situations.



Clip anchors are often used for installations involving larger stones.







Above, securing a circletop surround using strap anchors and tapcon screws.



Left and above, an excellent example of clip anchors and steel lintels used in a surround installation.